



Download PDF

## University of Tennessee - Martin

<u>Contact information</u> ~

About this Program Overall Performance -

The mission of the Educator Preparation Program at the University of Tennessee at Martin is to prepare educators in initial and advanced programs as facilitators of active learning for P-12 learners in diverse and inclusive communities. This mission encompasses excellence in a variety of learning and field placement setting...

Read more 🗸

The UT Martin Educator Preparation Program (EPP) is a data driven program based on performance standards that identify what a teacher candidate should know and be able to apply by the end of their teacher preparation program. The EPP is committed to preparing educators to become facilitators of active learning for P-12 learners through application of knowledge and skills, reflective practice, professional/ethical behavior, and cultural competence opportunities in a variety of diverse field placement experiences. Through EPP faculty and stakeholder collaboration, these experiences provide candidates with the necessary knowledge and skills to effectively lead a classroom, collaborate with colleagues, and impact the community. Despite being a rural West TN institution, the UT Martin Educator Preparation Program serves more than 35 school districts per semester representing a large footprint throughout the state. The UT Martin EPP has diversified our teacher preparation pathways to accommodate the recent need for licensed educators in all program areas across the state. Currently, UT Martin serves as one of the largest job-embedded graduate programs, as well as the largest CTE certification program in the state. Additionally, UT Martin's New Teacher Induction Program continues to provide unique support to program completers for the first two years following graduation in an effort to accelerate the success of new teachers, students, and school districts they serve.

## Provider Type

Public

Program Types Offered Baccalaureate Occupational Post-Baccalaureate

## Academic Endorsement Areas Offered

Agriscience

**Business Education** Chemistry Dance Early Childhood Care and Services Early Childhood Education Earth Science **Economics Elementary Education** English English as a Second Language Family and Consumer Sciences Food Production & Management French General Music/Instrumental General Music/Vocal Geography

**Occupational Endorsement Areas Offered** 

Aviation Maintenance Automotive Aviation Ground School Barbering Broadcasting Carpentry Collision Repair Concrete/Masonry Cosmetology Culinary Arts Diesel Technician Drafting/CAD Electrical Gifted Education Government Health and Wellness History Mathematics Middle Grades Language Arts Middle Grades Mathematics Middle Grades Science Middle Grades Social Studies Physical Education Reading Specialist Spanish Special Education - Interventionist Special Education - Early Childhood Visual Arts

Fire Safety Digital Arts and Design Health Informatics Health Science HVAC Information Technology Legal and Protective Services Manufacturing Plumbing Programming Public Health Supply Chain Management Welding

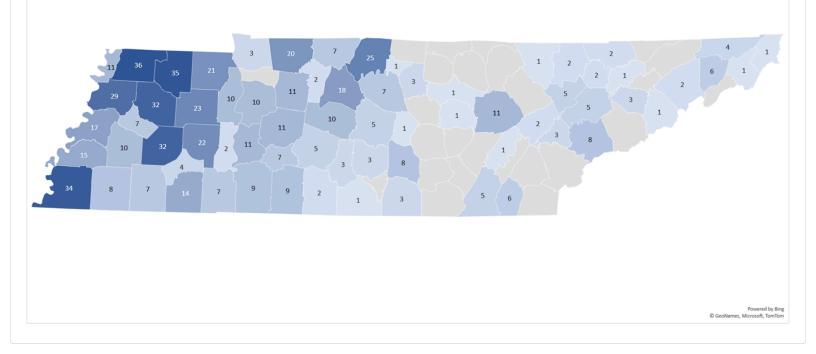
**School Services Personnel Endorsements Offered** 

School Counselor

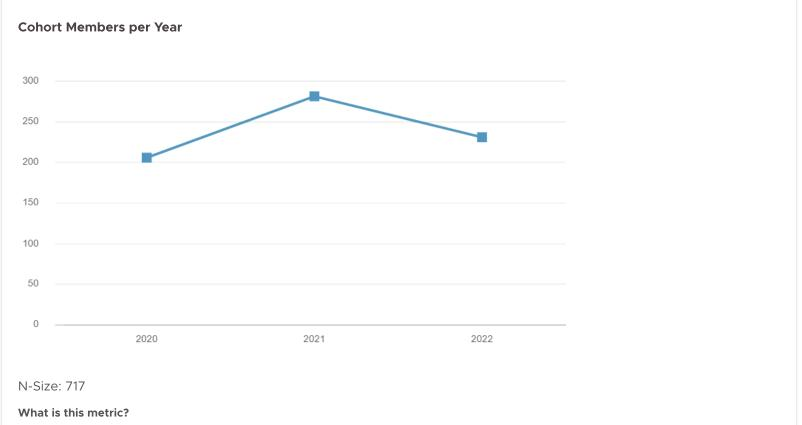
School Social Worker

## Teacher Placement Across Tennessee

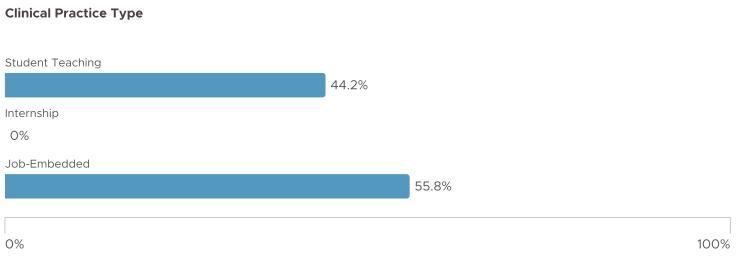
The map below shows where this provider's cohort members are employed in Tennessee. Click <u>here</u> for more details.



Teachers in 3-Year Cohort: 717

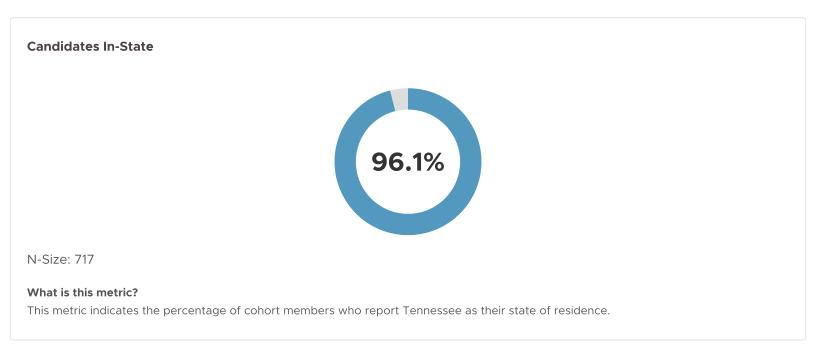


This metric indicates the number of cohort members in each of the three years included in this report card.



## What is this metric?

This metric reports the breakdown of cohort members based on the type of clinical practice they completed during their program.



**Foundational Literacy Standards Review** 

# **Meets Expectations**

#### What is this metric?

The Tennessee Department of Education reviews each educator preparation provider's implementation of instruction aligned with Tennessee's foundational literacy skills standards. This metric reports the results of that review.





<u>Contact information</u> ~

About this Program Overall Performance -

Download PDF

## Performance

This is a measure of an EPP's performance in the four scored domains on the Report Card: Candidate Profile, Employment, Provider Impact, and Candidate Assessment.

## **Overall Performance**

# **Meets Expectations**

#### What does this mean?

"Does Not Meet Expectations" means the provider received less than 40% of possible points. "Meets Expectations" means the provider received 40-74.9% of possible points. "Exceeds Expectations" means the provider received 75% or more of possible points.

## Why is this important?

Overall Performance indicates how well a provider is doing in the State Board's key priority areas for preparing educators: recruiting strong, diverse candidates to teach in the areas of greatest need; preparing candidates for employment in Tennessee public schools; and preparing candidates to effectively support student learning.

## Domains

The metrics in the Report Card are divided into five domains. Four domains are scored and one is unscored.

## **Does Not Meet Expectations**

#### What does this mean?

The Candidate Profile domain evaluates the provider's ability to recruit a strong, diverse cohort of candidates and prepare them to teach in the content areas of greatest need.

## **Employment**

## **Exceeds Expectations**

What does this mean?

The Employment domain evaluates a provider's performance in preparing educators to begin and remain teaching in Tennessee public schools.

## **Provider Impact**

## **Meets Expectations**

#### What does this mean?

The Provider Impact domain reports on the effectiveness of a provider's cohort members in Tennessee public school classrooms.

## **Does Not Meet Expectations**

#### What does this mean?

The Candidate Assessment domain evaluates a provider's performance in preparing candidates to pass the pedagogical and content-area assessments required to obtain a Tennessee teaching license.

## **Satisfaction**

## This domain is unscored

What does this mean?

The Satisfaction domain reports how well cohort members feel that their preparation program prepared them for teaching.

powered by **h**onuit





<u>Contact information</u> ~

About this Program Overall Performance -

Download PDF

## **Candidate Profile**

The Candidate Profile domain evaluates the provider's ability to recruit a strong, diverse cohort of candidates and prepare them to teach in the content areas of greatest need.

## Performance


# **Does Not Meet Expectations**

## What does this mean?

"Does Not Meet Expectations" means the provider received less than 50% of possible points. "Meets Expectations" means the provider received 50-74.9% of possible points. "Exceeds Expectations" means the provider received 75% or more of possible points.

## Why is this important?

EPPs play a critical role in diversifying Tennessee's teaching workforce and ensuring that enough teachers are trained in high-demand subject areas.

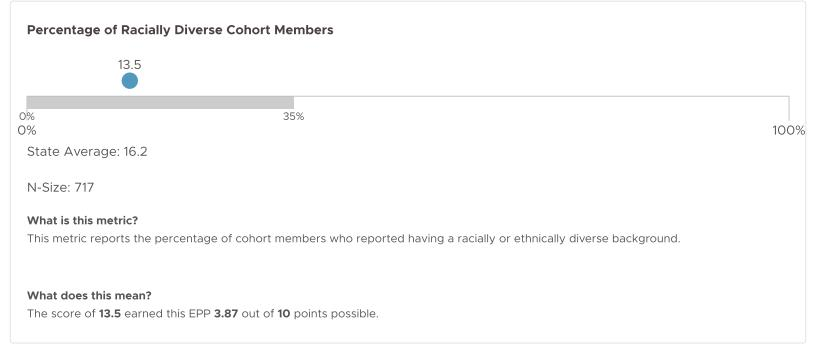


Hispanic		
2.1%		
Native Hawaiian or Other Pacific Islander		
0%		
White		
	86.5%	
Two or More Races		
0.8%		
0%		100%
What does this mean?		
This metric shows the racial and ethnic composition of the three-year cohort.		
Why is this important?		
Research indicates that a racially and ethnically diverse teaching force can have a variety of positive impacts on st	udents.	


## Metrics

This domain includes two scored metrics.





## Percentage of High-Demand Endorsements



N-Size: 495

## What is this metric?

This measure reports the percentage of cohort members who earned endorsements in the areas of English as a Second Language, Secondary Math (6-10 or 6-12), Secondary Science (Biology, Chemistry, or Physics), Spanish, and Special Education (Modified, Comprehensive, or Interventionist).

#### What does this mean?

The score of **18.4** earned this EPP **2.79** out of **10** points possible.

<u>View disaggregations</u>

powered by **hconuit** 





<u>Contact information</u> ~

About this Program Overall Performance -

Download PDF

## Employment

The Employment domain evaluates a provider's performance in preparing educators to begin and remain teaching in Tennessee public schools.

## Performance

## **Exceeds Expectations**

## What does this mean?

"Does Not Meet Expectations" means the provider received less than 50% of possible points. "Meets Expectations" means the provider received 50-74.9% of possible points. "Exceeds Expectations" means the provider received 75% or more of possible points.

## Why is this important?


Teacher retention is important because teachers become more effective as they gain experience. Retaining more teachers also helps to alleviate teacher shortages.

## Metrics

This domain includes two scored metrics and one unscored metric.



## Rate of First-Year Employment in Tennessee Public Schools



#### What is this metric?

This metric reports the percentage of cohort members who were employed in Tennessee public schools within one year of completing their preparation program or within one year of enrolling in a job-embedded program.

This metric is unscored

## **Second Year Retention Rate**

	85%	95.9 95%	
0%		1	00%
State Average: 93.6			
N-Size: 484			
What is this metric?			
This metric reports the percentage of first-year employed cohort members who remain teaching in Tennessee publ	ic schools for	a second	4
			л 
year.			
What does this mean?			
The score of <b>95.9</b> earned this EPP <b>9</b> out of <b>9</b> points possible.			



#### What is this metric?

This metric reports the percentage of first-year employed cohort members who remain teaching in Tennessee public schools for three years.

## What does this mean?

The score of 86.2 earned this EPP 5.08 out of 6 points possible.

powered by **h**onuit





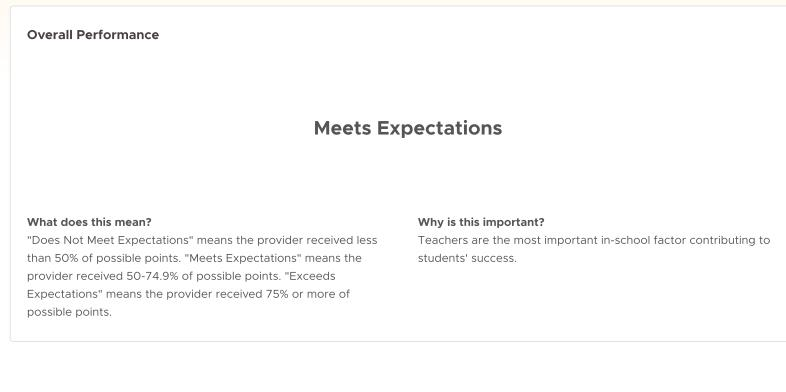
<u>Contact information</u> ~

About this Program Overall Performance -

Download PDF

## **Provider Impact**

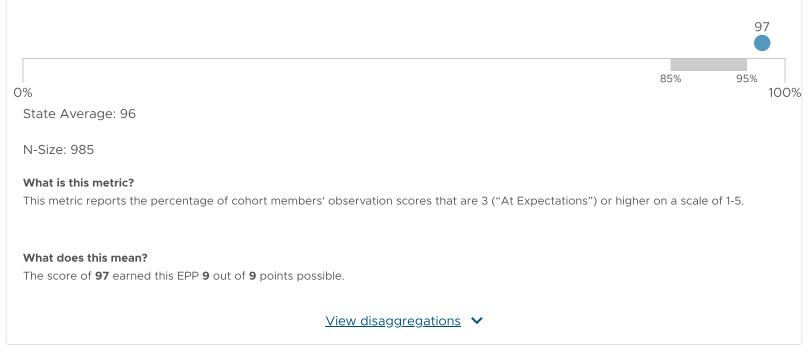
The Provider Impact domain reports on the effectiveness of a provider's cohort members in Tennessee public school classrooms.

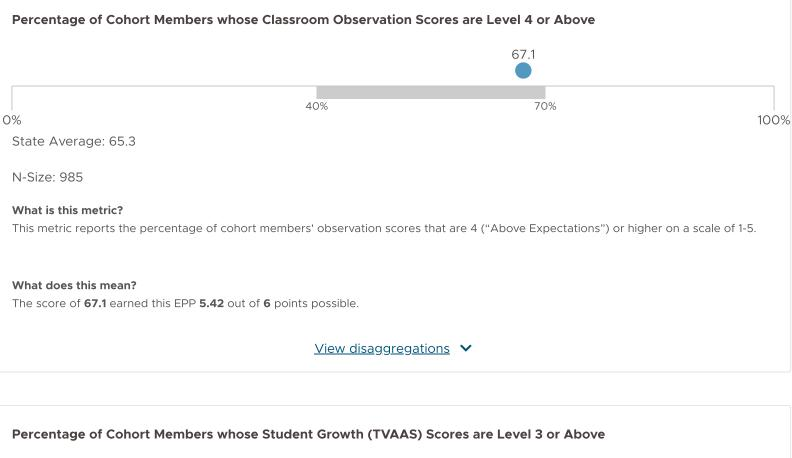


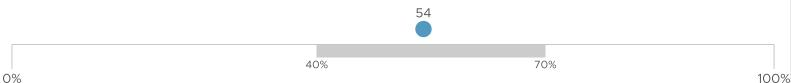
## Metrics

This domain includes four scored metrics and two unscored metrics.









State Average: 60.3

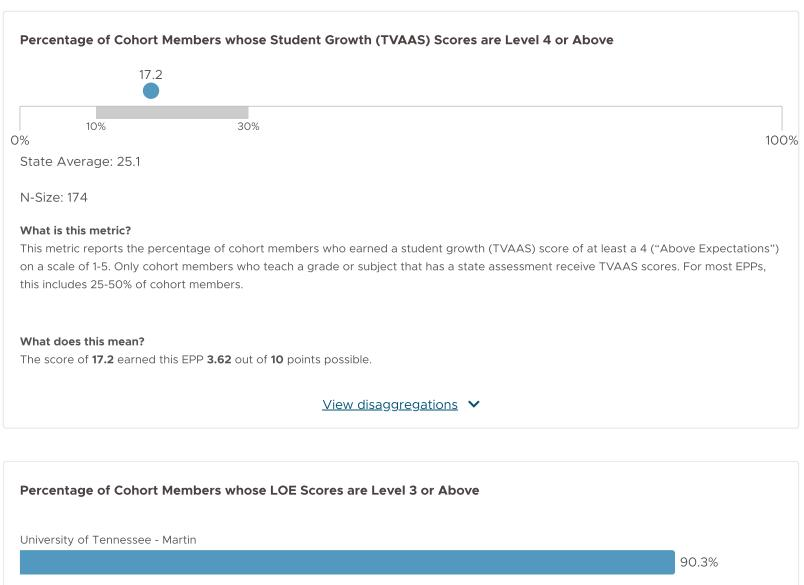
#### What is this metric?

This metric reports the percentage of cohort members who earned a student growth (TVAAS) score of at least a 3 ("At Expectations") on a scale of 1-5. Only cohort members who teach a grade or subject that has a state assessment receive TVAAS scores. For most EPPs, this includes 25-50% of cohort members.

#### What does this mean?

The score of **54** earned this EPP **7.01** out of **15** points possible.

#### <u>View disaggregations</u> ~



State Average:

0%

N-Size: 928

#### What is this metric?

This metric reports the percentage of cohort members' level of overall effectiveness (LOE) scores that are 3 ("At Expectations") or higher on a scale of 1-5. LOE includes all components of a teacher's annual evaluation required by state law and policy.

89.5%

100%

# Percentage of Cohort Members whose LOE Scores are Level 4 or Above University of Tennessee - Martin 61.3% State Average: 61.1% 0% 100%

N-Size: 928

## What is this metric?

This metric reports the percentage of cohort members' level of overall effectiveness (LOE) scores that are 4 ("Above Expectations") or higher on a scale of 1-5. LOE includes all components of a teacher's annual evaluation required by state law and policy.

This metric is unscored

powered by **h**onuit





<u>Contact information</u> ~

About this Program Overall Performance -

Download PDF

## Candidate Assessment

The Candidate Assessment domain evaluates a provider's performance in preparing candidates to pass the pedagogical and content-area assessments required to obtain a Tennessee teaching license.

## Performance

# **Does Not Meet Expectations**

## What does this mean?

"Does Not Meet Expectations" means the provider received less than 50% of possible points. "Meets Expectations" means the provider received 50-74.9% of possible points. "Exceeds Expectations" means the provider received 75% or more of possible points.

## Why is this important?

Candidate assessments help ensure that new teachers enter the classroom with the knowledge and skills they need to be successful. EPPs play a key role in preparing candidates for these assessments.

## Metrics

This domain includes two scored metrics and one unscored metric.

Legend Score Minimum

Possible Score Range

Maximum

Ó

State Average: 97.2

N-Size: 405

#### What is this metric?

This metric reports the percentage of cohort members who passed either the Praxis Principles of Learning and Teaching (PLT) assessment or the edTPA assessment within two attempts.

95.1

100


100

90

#### What does this mean?

The score of **95.1** earned this EPP **4.56** out of **9** points possible.

#### <u>View disaggregations</u>



N-Size: 612

#### What is this metric?

This metric reports the percentage of cohort members who passed the content assessments required for their endorsement area(s) within two attempts. This includes both subject-area assessments, which measure cohort members' knowledge of the subject they will be teaching, and literacy assessments, which measure cohort members' knowledge about teaching reading.

#### What does this mean?

The score of **82.7** earned this EPP **1.07** out of **6** points possible.

<u>View disaggregations</u>

## Literacy Assessment First-Time Pass Rate

University of Tennessee - Martin

State Average: 82.3% 0%
N-Size: 233 What is this metric?
This metric reports the percentage of cohort members who passed a literacy instruction assessment on their first attempt. This assessment is only required for certain licensure areas.

This metric is unscored

powered by **hconuit** 





<u>Contact information</u> ~

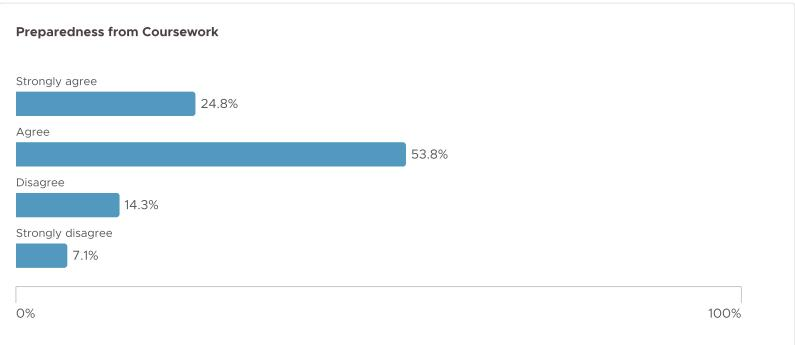
About this Program	Overall Performance -	Download PDF

## Satisfaction

The Satisfaction domain reports how well cohort members feel that their preparation program prepared them for teaching.

## Metrics

This domain includes three unscored metrics.



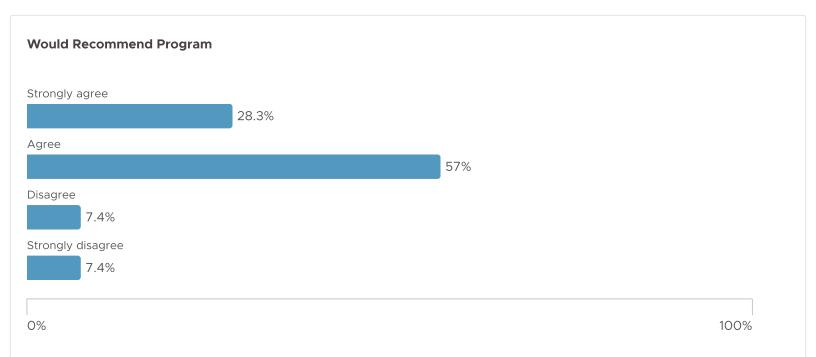
## What is this metric?

This metric reports the extent to which cohort members agree that their EPP's coursework and program content prepared them for teaching.

This metric is unscored

## **Preparedness from Clinical Experience**

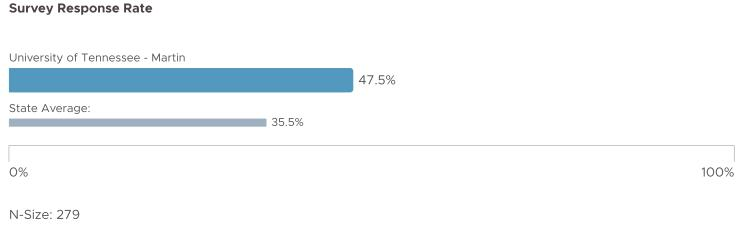
Strongly agree		
	34.3%	
Agree		
		50.6%
Disagree		
12%		
Strongly disagree		
3.2%		
0%		100%
What is this metric?		
This metric reports the extent to which	cohort members agree	that their clinical experience (e.g., student teaching, internship) prepare
them for teaching.		
This metric is unscored		



#### What is this metric?

This metric reports the extent to which cohort members agree that they would recommend their EPP to someone who was considering entering teaching.

This metric is unscored



## What is this metric?

Data for this domain come from the Tennessee Educator Survey. This metric shows the survey response rate for cohort members from this EPP who were employed in a Tennessee public school at the time the survey was administered.

powered by **hconuit**